GCSE PHOTOGRAPHY (Foundation) - Year 9

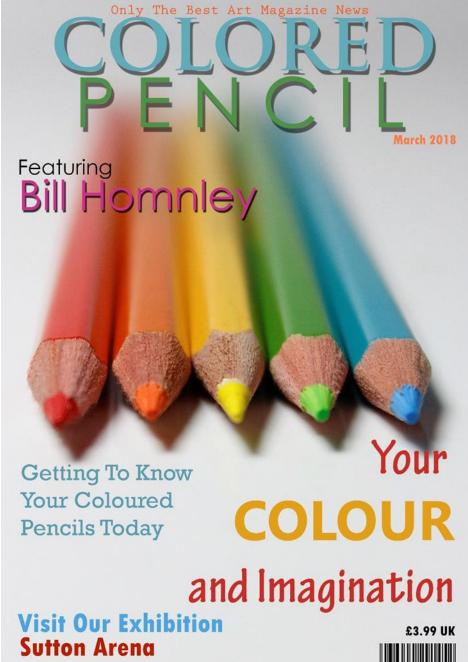
Aim of course:

- Learn about the history of photography and key facts
- Learn the photographic ELEMENTS:
 Genre, Composition (Rules of thirds/Leading Lines/Balance/Point of Interest), Angle of view, Perspective, Light,
 Framing, Cropping, Exposure, Format (Landscape/Portrait) and Depth of Field
- Learn how to use a DSLR camera in manual mode
- Learn about natural and artificial lighting
- Take photos in a studio
- Learn how to 'read' an image and analyse a photographer's image using key terms and photographic language
- Learn how to analyse your own image using key terms and photographic language
- Learn camera skills and techniques:
 The Photographic Triangle- Aperture and F-Stop,
 Shutter speed, Focus, Depth of Field, Time exposure, ISO and Focal length
- Learn the Visual Design ELEMENTS:
 Line, Tone, Colour, Texture, Form, shape and Pattern
- Learn how to use Adobe Photoshop to edit images and create final pieces eg. magazine/book/film covers





MA I.



SM7 K4Y











An Art Exhibition Explore colour in a new way Featureing: Ann Kullberg, Barbara Dahlstedt Eric Leidecker

16th March - 22nd March


Sat - Sun : 12 am - 5pm Gallery Midnight - 12 Ritherdon Rd, Balham, London, SW17 8QD




















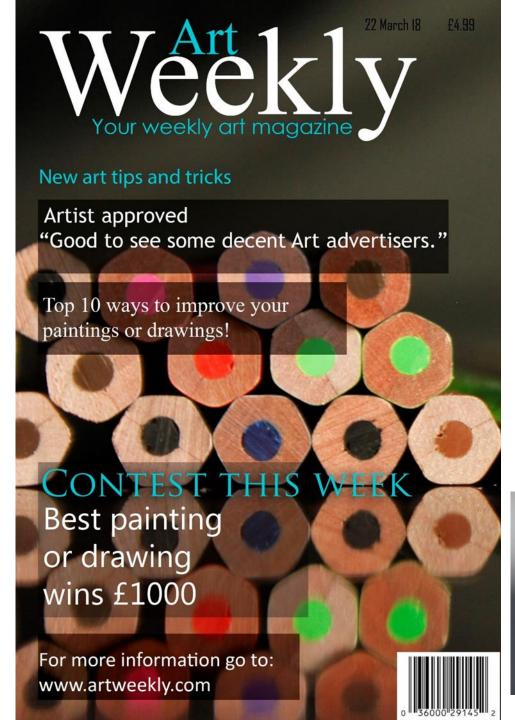






















REBECCA BURR


The editor of the Michelin Guide talks about this year's results and the state of the UK restaurant scene

MICHELIN GUIDE 2014

All the reaction to this year's new stars plus details of all the winners

A TALE OF TWO SEASONS


Potato prices have been high this year but things are looking up as we are set for a bumper crop




Paesan, London

MENUWATCH | BOOST YOUR BUSINESS How to breathe life into a jaded operation





































LEARN NEW WAYS TO MAKE NEW CREATIONS!

TENBA









INDURO"

